Subject Knowledge Audit (Key Stage 1 and 2 Mathematics)



Fractions

This document is part of a set that forms the subject knowledge content audit for Key Stage 1 and Key Stage 2 maths. Each document contains: audit questions with tick boxes that you can select to show how confident you are (1 = not at all confident, 2 = not very confident, 3 = fairly confident, 4 = very confident), exemplifications; explanations; and further support links. At the end of each document, there is space to type notes to capture your learning and implications for practice. The document can then be saved for your records.

Question 3	
How confident are you that you understand and can support 1	b. Four children have been given part of a shape and have been asked to draw the whole shape.
equal parts. Part of their strips are hidden. Whose paper strip is longer? Liz Lara	one part of a whole made out of three equal parts Who has drawn a correct shape and why? Max Beth Ellen Florent

Responses		
Note your responses to the questions here before you engage with the rest of this section:		

Did you notice that...?

a. Lara will have the longer strip as we can see that the parts are the same size. Lara has four of these parts while Liz only has three.

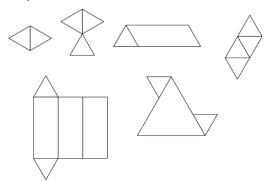
Liz		
Lara		

- **b.** Max incorrect, wrong number of parts
 - Beth correct, right number and shape of parts
 - Ellen correct, right number and shape of parts
 - Florent incorrect, right number of parts, wrongly shaped parts

Iterating a whole

One definition of iteration is to create something by building on previous versions. For example, I may show a room full of people this... one part ... and say 'Draw the whole'.

This sort of task is likely to elicit a lot of different responses, with people drawing on where they may have seen this part of the image before. For example:



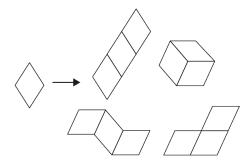
This would probably also cause confusion and people would want more clarity. They would want to know:

- the size of the part
- the number of parts
- whether the parts are of equal size.

All of this must be identified for us to feel that we can be successful.

When we understand that parts in fractions are equal and we know how many parts we have, we can use this knowledge to construct the whole.

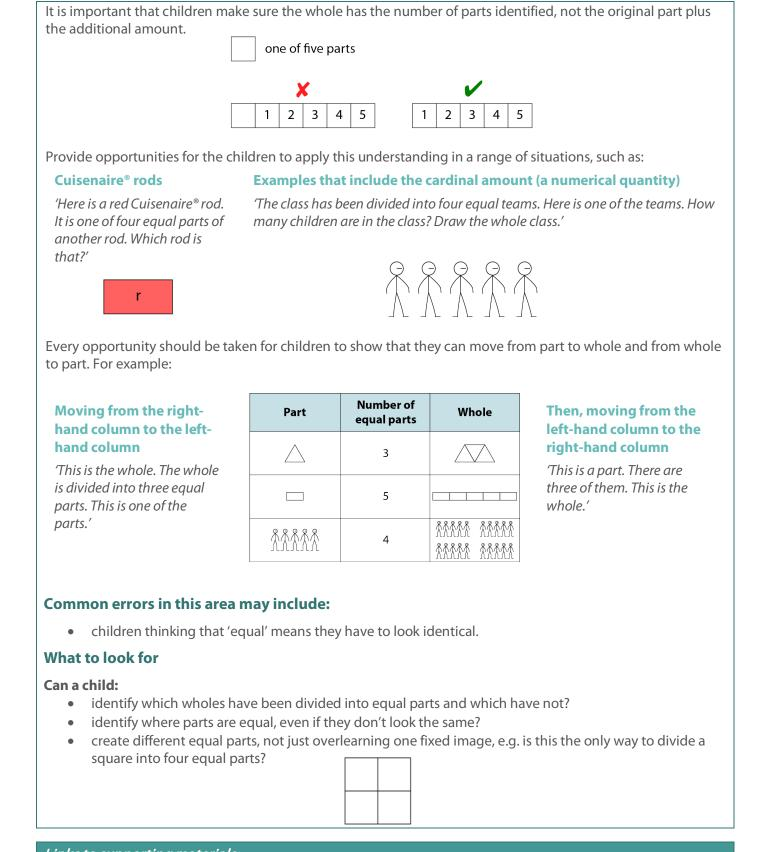
This is one part of a whole made from three equal parts. What could the whole look like?



When children are engaging with activities like this, targeted questioning can be used to deepen their understanding. For example:

- 'What is the same about these completed shapes?'
- What is different about these completed shapes?'

This draws their attention back to the fact that there are three parts to each shape, each part is the same size, and the parts can be arranged in different ways.



Links to supporting materials:

NCETM Primary Professional Development materials, Spine 3: Fractions:

• Topic 3.1: Preparing for Fractions: The Part–Whole Relationship

Notes:
Key learning from support material and self-study:
What I will focus on developing in my classroom practice: